

Features & Accessories

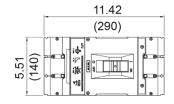
- Thermal-Magnetic 250 A through 400 A
- · Suitable for Branch Circuit Protection
- · Rated Current of 250 to 400 A, Max. 600 Vac
- UL489 Listed for use on UL508 Control Panels
- Shunt Trip, Undervoltage Release and Other Accessories available.
- · Line and Load Lug Terminals included on All MCCBs
- Toggle Handle provides Three Positions (On/Off and Tripped)
- HACR (Heating, Air Conditioning and Refrigeration Rated)
- Auxiliary Switch, Alarm Switch, Shunt Trip and Undervoltage Release can be installed in the field.
- · Door-Mounted or Flange-Mounted, Flex Shaft Operating Handles
- · All Frame Sizes Suitable For Reverse-Feed Applications
- · All Breakers include Mounting Hardware

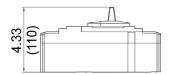




UL Listings

- UL489 MCCB, File E231289
- UL489 Circuit-Breaker Accessories, File E223241





General Specifications

Rated Current (A)	Туре	Number of Poles	UL489 Rated Voltage (Vac)	UL489 Interrupting Capacity (kA rms) AC(50/60Hz) 480 Vac	Wire Size (AWG) (CU)	Torque (Lb-In)	Approx. Weight (Lbs.)	
	UTS400 Frame							
250	UTS400N-FTU-250-3P-LL-UL		3 600		1/0-	250.5		
300	UTS400N-FTU-300-3P-LL-UL	2		600	25	300MCM	358.5	12.00
350	UTS400N-FTU-350-3P-LL-UL	3		35	350-	470	13.89	
400	UTS400N-FTU-400-3P-LL-UL				600MCM	478		

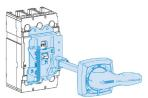
Trip Unit: Fixed Thermal/Fixed Magnetic; Terminals: Lugs on Line and Load Sides; Compact Wire Only (700-750 MCM); Frame (Width x Height x Depth mm/in): 140/5.51 x 290/11.42 x 110/4.33



Handles

UL489 Extended Disconnect Handles

- Mechanism for mounting on outside of enclosure
- Padlockable provision for safety lockout
- Shafts can be cut to length to fit your enclosure
- Choose from UL Type 1, 12 or UL Type 3, 4, 4X



Туре 1, 12	Type 3, 3R, 4	Type 3, 4, 4x	Used with MCCB:	
EHUOC-12	EHVOC-12	EHXOC-12	UTE100	
EHUOC-16/24	EHVOC-16/24	EHXOC-16/24	OLETOO	
EHU2-12	EHV2-12	EHX2-12	UTS150,	
EHU2-16/24	EHV2-16/24	EHX2-16/24	UTS250	
EHU3-12	EHV3-12	EHX3-12	UTS400,	
EHU3-16/24	EHV3-16/24	EHX3-16/24	UTS600	
EHU5-12	EHV5-12	EHX5-12	UTS800,	
EHU5-16/24	EHV5-16/24	EHX5-16/24	UTS1200	

Flange-Mounted Cable Operating Handles

- · Cable-operated disconnect handle for flange mount
- · Flexible cable allows for easy installation
- · Padlockable for safety lockout
- Cable lengths available: 36, 48, 60, 72, 84, & 128"
- · Cable sold separately
- Choose from UL Type 1, 12, 3R, 4, 12 or UL Type 4, 4X

Type 1, 3, 3R, 4, 12	TYPE 4, 4X	Used with MCCB:
COM0/FHU-S	COM0/FHX-S	UTE100
COM2/FHU-S	COM2/FHX-S	UTS150, UTS250
COM3/FHU-L	COM3/FHX-L	UTS400, UTS600
COM5/FHU-L	COM5/FHX-L	UTS800, UTS1200



Flange Cables

Part #:	Cable Length (Inch):	Used with MCCB:
FH2-36	36	LITEAGO
FH2-48	48	UTE100, UTS150.
FH2-60	60	UTS250,
FH2-72	72	013230
FH4-36	36	
FH4-48	48	UTS400,
FH4-60	60	UTS600
FH4-72	72	
FH5-60	60	LITCOOO
FH5-84	84	UTS800, UTS1200
FH5-128	128	0131200

Locking Devices

Removable Locking Device

- · Easily attaches to the MCCB
- Allows handle to be locked in "OFF" position which guarantees isolation according to UL489
- 3 padlocks may be used with shackle diameters ranging from 0.2" - 0.3" (not supplied)

Mechanical Interlock Device

- Device locks two breakers together and provides
 3 positions: Left Off Right On, Left On Right Off,
 and Left Off Right Off
- Front interlocking plate allows installation of a padlock (not supplied) in order to fix the position. Two padlocks may be used to fix Left Off - Right Off

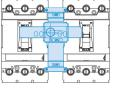
Fixed Plate Locking Device

- · Easily attaches to the MCCB
- Allows handle to be padlocked in "ON" or "OFF" position. Locking in "OFF" position guarantees isolation according to IEC 60947-2

Part Number:	Used with MCCB:			
Pad Lock				
PL0	UTE100			
PL2	UTS150, UTS250			
PL3	UTS400, UTS600			
PL5	UTS800, UTS1200			
Pad Handle Lock				
PHLO	UTE100			
PHL2	UTS150, UTS250			
PHL3	UTS400, UTS600			
PHL5	UTS800, UTS1200			
М	echanical Interlock			
MIT03	UTE100			
MIT23	UTS150, UTS250			
MIT33	UTS400, UTS600			
MIT53	UTS800, UTS1200			







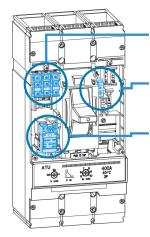
Mechanical Interlock Device



Fixed Plate Locking



Internal Modules



Module Options Auxiliary Switch (AX)

Provides remote "On" and "Off" indication

Alarm Switch (AL)

 Provides immediate indication of a breaker trip.

Shunt and Undervoltage Trips (SHT) & (UVT)

- (SHT) Opens breaker in response to externally applied volt age signal.
- (UVT) Automatically trips when control voltage drops. Breaker cannot be closed again until voltage returns to 85% of control voltage.

Auxiliary and Alarm Switch Modules

Part #:	Used on MCCB:	Side:	Contact Rating:	Configuration:			
	Auxiliary Switch Modules						
AX-0-R		Left					
AX-0-T	UTE100	Right	5A @ 125Vac 3A @ 250Vac 0.4A @ 125Vdc 0.2A @ 250Vdc	SPDT			
AX-AL-0-T		Right		(1NO, 1NC)			
AX	UTS150-600	-					
AX-5	UTS800-1200	-	0.2A @ 250Vac				
	Ala	rm Switch Modules					
ALO-R	UTE100	Left	5A @ 125Vac	CDDT			
AL0-T	0.5100	Right	3A @ 250Vac	SPDT			
AL	UTS150-600	-	0.4A @ 125Vdc	(1NO, 1NC)			
AL-5	UTS800-1200	-	0.2A @ 250Vdc	INC)			

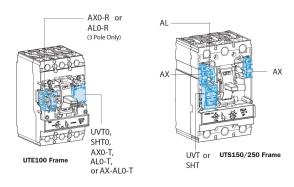
Shunt Trip Modules

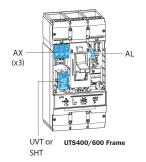
Part #:	Control Voltage (Vn)	Current:	Operating Voltage:	Used on MCCB:
SHT-0-12	12 Vac/dc	30mA		
SHT-0-24	24 Vac/dc	27mA	46 07 4 41/-	
SHT-0-100	110-130 Vac/dc	5.8mA	AC: 0.7-1.1Vn DC: 0.8-1.1Vn	UTE100
SHT-0-200	200-250 Vac/dc	5.4mA	DC. 0.8-1.1VII	
SHT-0-440	440-500 Vac/dc	3.5mA		
SHT-12	12 Vdc	30mA		
SHT-24	24 Vac/dc	24mA		UTS150
SHT-110	110-130 Vac/dc	10.5mA	AC/DC:	UTS250
SHT-220	220-240 Vac, 250 Vdc	7.5mA	0.7-1.1Vn	UTS400 UTS600
SHT-380	380-500 Vac/dc	2.3mA		
SHT-5-24	24-30 Vdc	Power	0.6-1.1Vn	
SHT-5-100	110-130 Vac/dc	Consumption		UTS800
SHT-5-200	200-250 Vac/dc	200W Inrush	0.56-1.1Vn	UTS1200
SHT-5-440	380-480 Vac/dc	5W Steady-State		

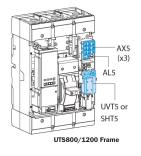
Undervoltage Release Modules

Part #:	Control Voltage (Vn)	Current:	Tripping Voltage:	Used on MCCB:
UVT-0-24	24 Vac/dc	27mA		UTE100
UVT-0-100	110-110 Vac/dc	5.8mA	0.20-0.70Vn	
UVT-0-200	200-220 Vac/dc	5.4mA	0.20-0.70711	015100
UVT-0-440	440-480 Vac/dc	3.5mA		
UVT-24	24 Vac/dc	27mA		UTS150 UTS250 UTS400 UTS600
UVT-100	110-130 Vac/dc	5.8mA		
UVT-200	220-240 Vac,	5.4mA	0.35-0.70Vn	
071-200	250 Vdc	J.4IIIA		
UVT-440	440-480 Vac/dc	3.5mA		
UVT-5-24	24-30 Vdc	Power		
UVT-5-100	110-130 Vac/dc	Consumption	0.44.0.60\/=	UTS800
UVT-5-200	200-250 Vac/dc	200W Inrush	0.44-0.60Vn	UTS1200
UVT-5-440	380-480 Vac/dc	5W Steady-State		

Possible Configuration of Internal Modules



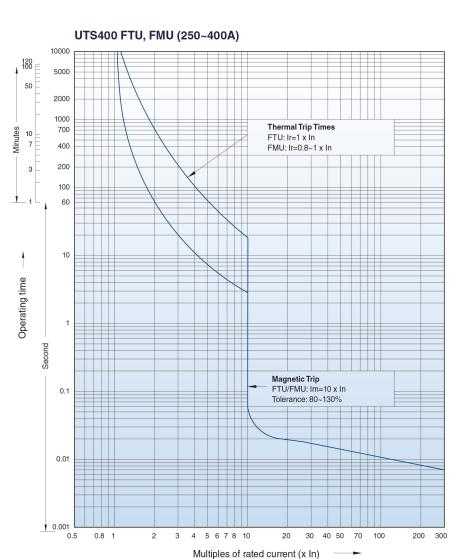




UTS400 CHARACTERISTIC

This curve is to be used for application and coordination purposes only.

All time/current characteristic curve data is based on 40°C ambient cold start.



	FTU		
RATING UTS400	2P/3P	MAG TRIP (80%~130%)	
250	0	2500A	
300	0	3000A	
350	0	3500A	
400	0	4000A	

DATING	FMU			
RATING UTS400	2P/3P	RATING RANGE (0.8~1xln)	MAG TRIP (80%~130%)	
300	0	240~300A	3000A	
400	0	320~400A	4000A	